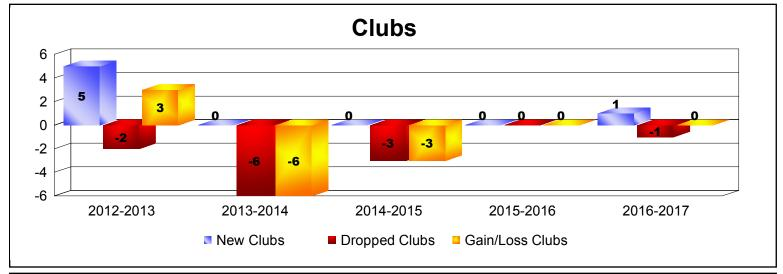
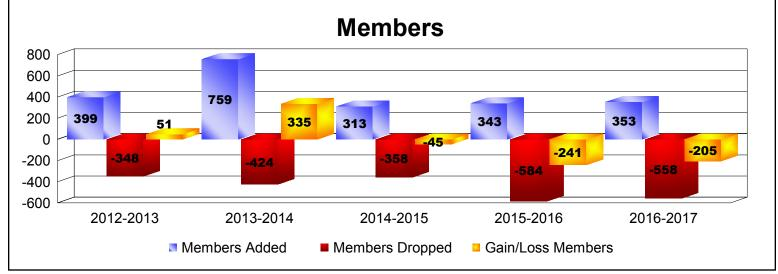
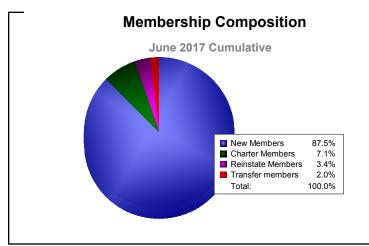
District 333 C

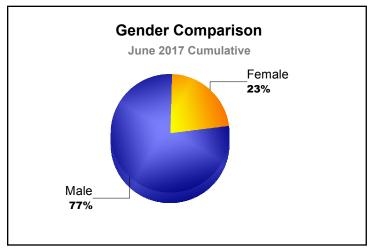
As of June 2017 Cumulative

Year	New Clubs	Dropped Clubs	Gain/ Loss Clubs	New Members	Charter Members	Reinstate Members	Transfer Members	Total Member Added	Total Members Dropped	Gain/ Loss Members
2012-2013	5	-2	3	281	107	0	11	399	-348	51
2013-2014	0	-6	-6	743	0	2	14	759	-424	335
2014-2015	0	-3	-3	310	0	2	1	313	-358	-45
2015-2016	0	0	0	327	0	11	5	343	-584	-241
2016-2017	1	-1	0	309	25	12	7	353	-558	-205
Average	1	-2	-1	394	26	5	8	433	-454	-21









MBR0065 Page 1 of 1 7/21/2017 12:50:33PM